Parent Guide to Compass



© Compass





What is Compass?

Compass is a school management solution that allows parents and carers to access up-to-date and meaningful information about your school and your child's progress. Compass includes many different features, including the ability to:

- Monitor your child's attendance, and enter an explanation for absence or lateness
- View your child's timetable and the school calendar
- Monitor your child's homework and assessment tasks
- Download and view your child's academic reports
- Book parent-teacher conferences
- Pay and provide consent for events and school fees

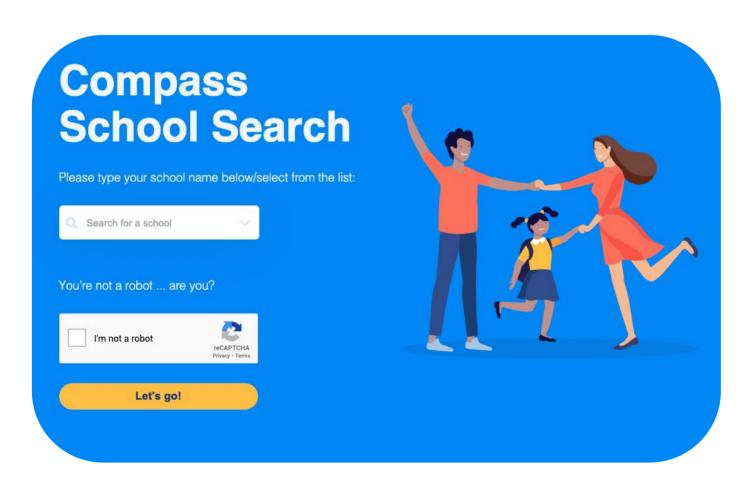


How do I access Compass?




Compass is accessible on any modern web browser (Firefox, Chrome, Safari) or by using the Compass iOS or Android apps.

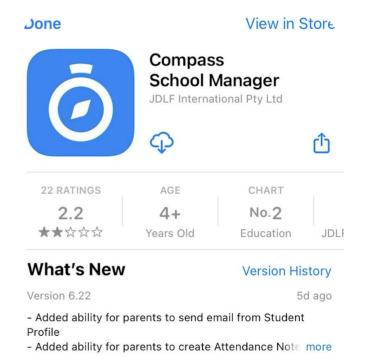
To access the parent portal, you can go to your school's website and click the Compass link on their homepage. Alternatively, you can go to schools.compass.education where you can search for our school's direct URL.



Downloading Compass App in IOS and $\overline{\mathcal{C}}$ **Android App stores**



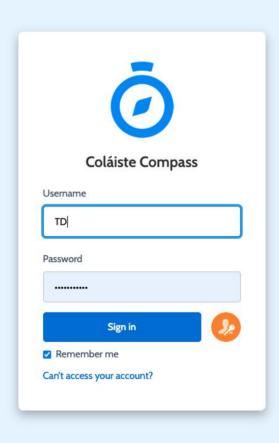




Logging into Compass

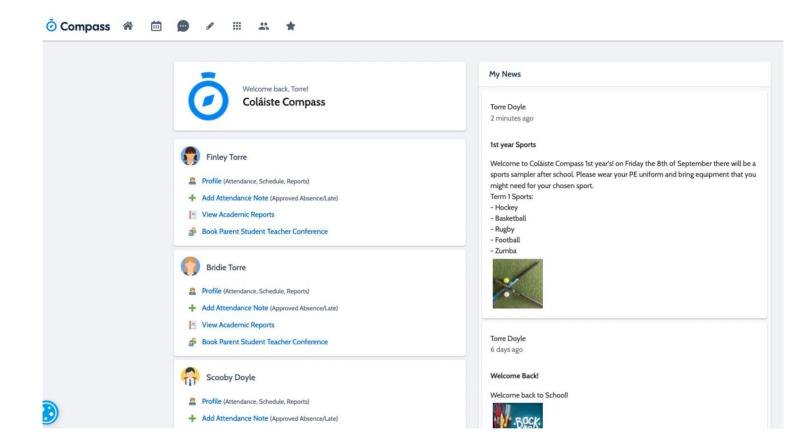


To log in you will need your unique username and temporary password. These details will be provided to you by your school. Upon first login, you will be required to change your password and confirm your email address and mobile phone number. These details may be used by your school for SMS, password recovery and email communication throughout the year.









The home screen provides you with relevant alerts and news, as well as quick access to your child's profile.

News Feed



Your News Feed will show you recent school news items and information that is relevant to you. This may include newsletters, details of upcoming events.

My News



Torre Doyle Mar 7th

TY Musical

Please show some support for the TY students who have worked very hard over the past few months on the Musical Shrek!

Tickets can purchased at reception during break times over the next two weeks!





Torre Doyle Mar 1st

Snow Day

School will be closed today due to the weather! Stay safe and enjoy the snow!



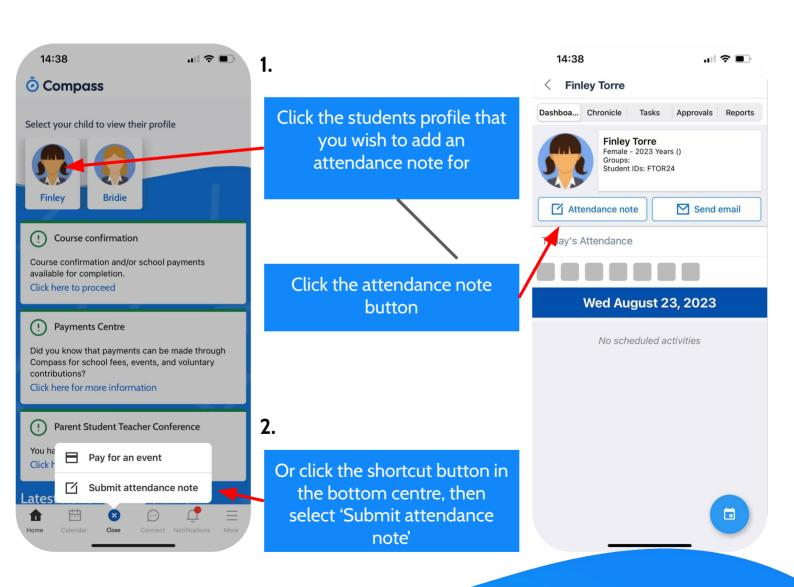
Attendance



Entering an Attendance Note

From the Compass home screen (or from your student's profile),
 click the Add Attendance Note item.

Where possible, attendance notes should be entered prior to the absence/lateness occurring.



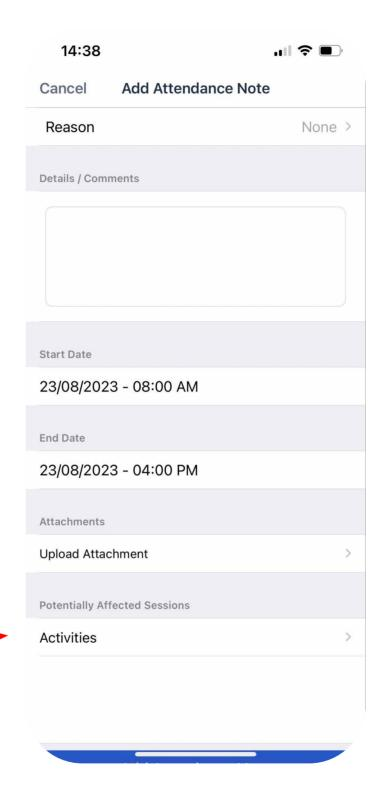
Entering an Attendance Note



In the pop-up window

- 1. Select the reason
- 2. Enter a brief description of the absence
- 3. Select the start and finish time
- 4. Add any necessary attachments
- 5. Click the 'Save' button

To see what classes and activities your student will be missing, click the 'Activities' button

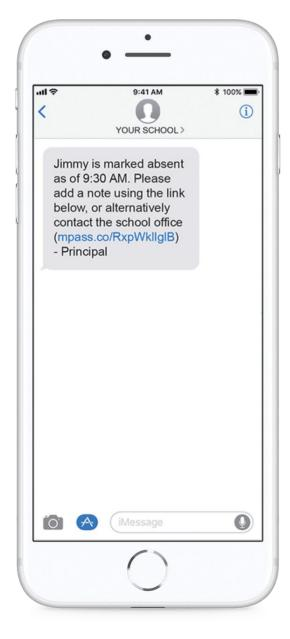


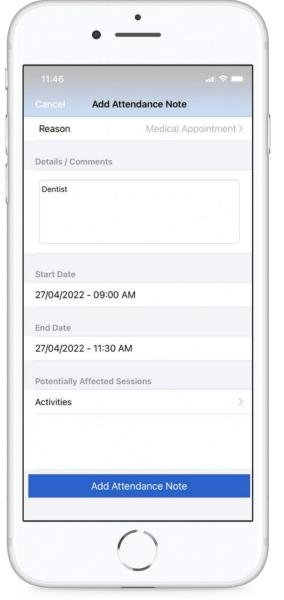
Attendance Notifications



If your school uses text messaging to communicate unexplained absences, you may receive a message containing a link when your child is marked absent from class. When you follow the link, you will have the opportunity to explain the absence.

The link will expire after you have clicked it, meaning that it cannot be used to explain unapproved absences in the future. Instead, you will receive another message containing a new link, allowing you to repeat the process.





Attendance Summary



Compass can be used to view up-to-the-minute attendance information for your child.

Notes

This sub-tab provides a list of attendance explanations for your child. From this tab you can also add absence notes (both past and future).

Summary

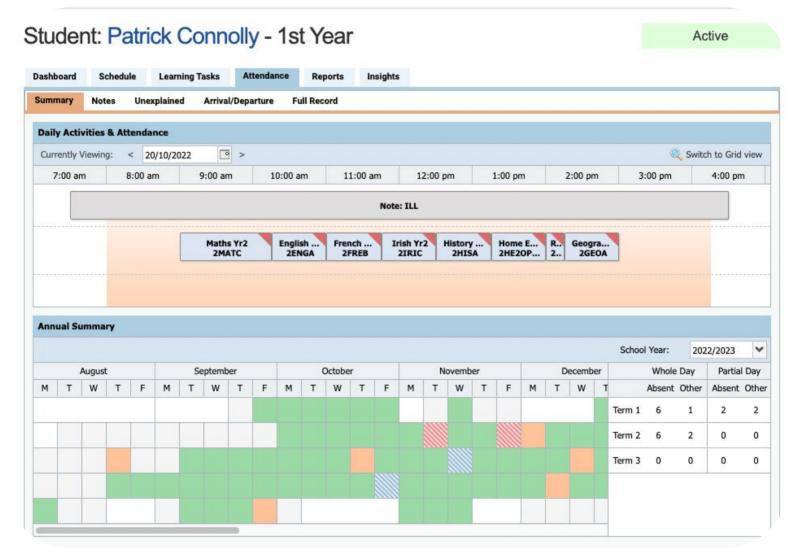
Includes a summary of attendance in each class. For full details about a specific absence, click the appropriate number in the grid. For an explanation of a heading item, hover your mouse over the heading of interest.

Unexplained

This sub-tab provides a list of all unexplained lates and absences from class. From this tab you can click to approve specific absences.

Attendance Summary



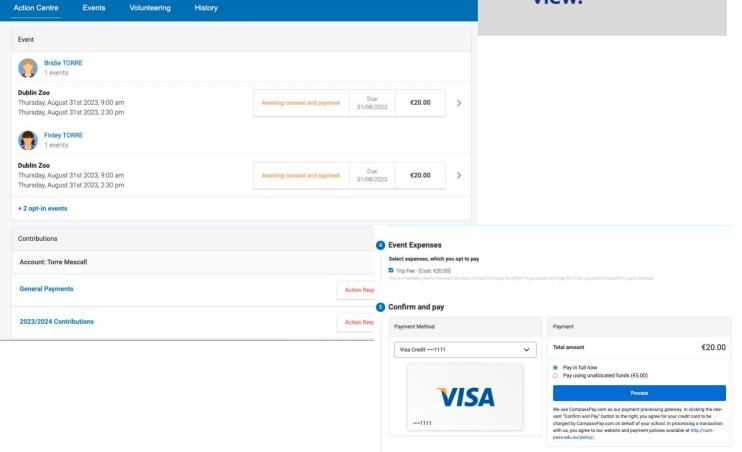


Events, Consent & Payment



Parental consent and payment is often necessary for events and excursions. In order to make this process easier, Compass collates and lists anything that requires consent and/or payment in the Action Centre.

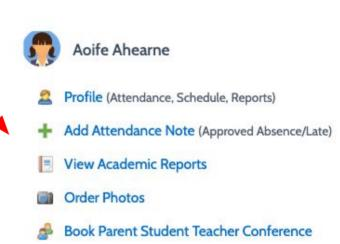
When you access the Action
Centre you can view events
requiring consent/payment and
any course confirmations which
need to be completed
displayed under the 'Action
Centre' tab. You can view the
details of upcoming events by
clicking the 'Events' tab and
selecting the event you wish to
view.



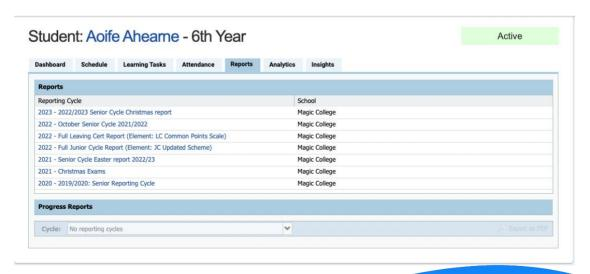
Viewing Academic Reports



1. From the home screen, click on the 'View Academic Reports' item or navigate to the 'Student Profile' and click the 'Reports' tab.



 A list of 'Academic Reports' will be displayed. Click the report title to download the PDF.



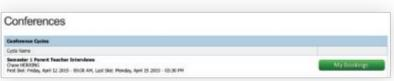
Parent Teacher Meetings



Using Compass you can book your parent-teacher conferences online.

- 1. On the home screen, beside the student you wish to make bookings for, click 'Book Parent Student Teacher Conference'.
- 2. A list of parent-teacher conference cycles will be displayed along with their booking status. Click on the relevant cycle.
- 3. Your booking sheet will be displayed and will show your available booking times. Click on a time in the grid to display teachers available for booking at that time.



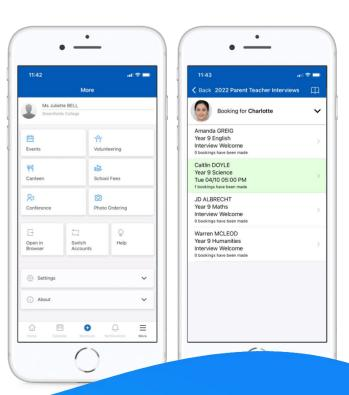




Parent-Teacher Meetings - App



- 1. From the Compass home screen on your app, select the menu (top left) and click Conferences.
- 2. From the list of parent-teacher conference cycles
- Select the relevant cycle you wish to book for
- Select the student you wish to place a booking for
- Select the class or interview group
- Click on a time slot to make a booking and confirm



Student Profile

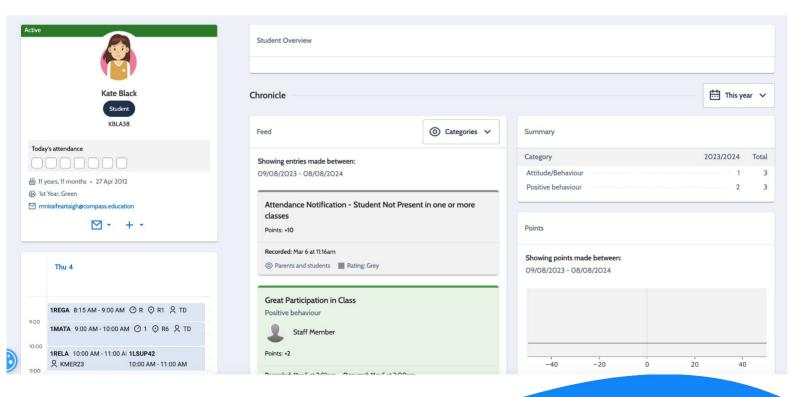


The Student Profile is the destination for all your child's information.

The Student Profile can be accessed by clicking on your child's name from the home screen.

The Student Profile dashboard provides you with an overview of today's classes and activities, the ability to email your child's teachers, and a summary of teacher observations (Student Chronicle).

For more detailed information, including assessment tasks, attendance, surveys and academic reports, navigate through the tabs along the top of the Profile.



Learning Tasks



Learning Tasks is where you can find your students class tests/projects results.

Individual student view

To view the Learning Tasks for one child, select the Learning Tasks tab on their profile page.

Consolidated view

If you have multiple children at the school, you can view a consolidated list by clicking 'Learning Tasks' from the 'Teaching and Learning' menu item.

Student: Aoife Ahearne - 6th Year



